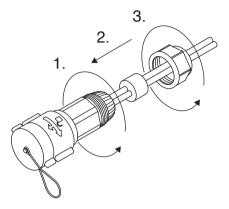
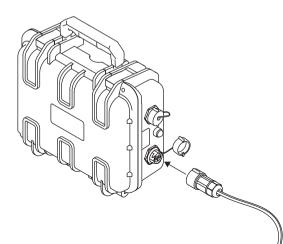
Screw the plug firmly together. The red rubber seal should not be visible. Pay attention to the right order!





5

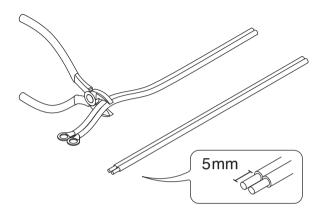
Plug into battery.

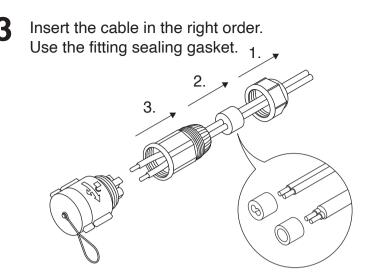


Manual: How to install the waterproof plug.

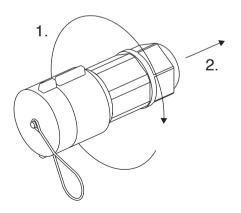
Recommended tools: Wirecutter Philips PH 1 Box contains: MB Plug 2x sealing gasket

Strip 5mm of your motor cable.





2 Unscrew the plug.



4 Fix the cable. This sign must be on top: < _____</p>

